
HENGE



Tape

Designer

Massimo Castagna

Delicate, sinuous organic forms generate with exuberant, explosive dynamism multiple sequences of harmonious, fluid complexity. Luminous ribbons lightly meander, rhythmically enhancing floating seductive, ethereal textures.

Details

- \bullet Pendant lights made with hand-carved metal bars of various sizes and configurations.
- Energy-saving LED light (Energy efficiency index A).
- Transformer incorporated in the ceiling rosette.
- $\bullet \ \text{Alternative mounting system with a remote transformer.} \\$
- Low voltage power supplied through suspension cables.
- Standard total height 180 cm. (Height can be customised).

Light Source

- LED 24 V 3000 K.
- \bullet Upon request available with extra warm light 2700 K.
- Available 110 V upon request.
- Dimming function included.

Dimensions

- Single A 142x180h cm
- Pair A 142x180h cm
- Single B 185x180h cm
- Pair B 185x180h cm
- Single C 204x180h cm
- Pair C 204x180h cm

Notes

- Indoor use only.
- This item is carefully crafted by skilled artisans, who devote meticulous care to its creation. As a result of its handmade and hand-finished nature, variations in the marble, metal or woodwork are to be expected and celebrated. Each item is unique and possesses its own individuality, ensuring that no two items are exactly alike.



CONSTRUCTION SPECIFICATION

Weight: 3.9-8.5 kg

Material: Brass profile with polycarbonate diffuser

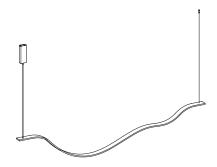
Mounting: Ceiling Environment: Indoor

Overall height: 180 cm adjustable

Finish: Burnished Brass, Black Burnished Brass,

Burnished Titanio, Burnished Platino,

H-Silver, H-Silver Black



(€ [ff[IP20 □ ⊕] us

TECHNICAL DATA:

Net Weight: 3.9 kg Light source: Strip led 24 V

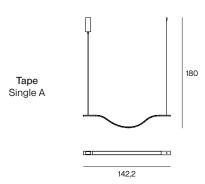
Input Voltage [V]: 220-240 V or 110-120 V upon request

Max Power [W]: 14 W

Light colour [K]: 3000 K or 2700 K upon request Flux [lm]: 2700 K - 1728 lm / 3000 K - 1984 lm**

CRI: >80

Dimming: Push / Phase cut / 0-10 V / 1-10 V / DMX / DALI-2 dimmable



TECHNICAL DATA:

Net Weight: 4.3 kg Light source: Strip led 24 V

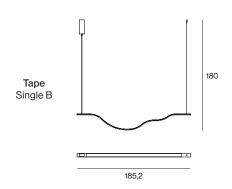
Input Voltage [V]: 220-240 V or 110-120 V upon request

Max Power [W]: 14 W

Light colour [K]: 3000 K or 2700 K upon request Flux [Im]: 2700 K - 1728 Im / 3000 K - 1488 Im**

CRI: >80

Dimming: Push / Phase cut / 0-10 V / 1-10 V / DMX / DALI-2 dimmable



TECHNICAL DATA:

Net Weight: 5.2 kg Light source: Strip led 24 V

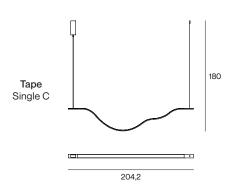
Input Voltage [V]: 220-240 V or 110-120 V upon request

Max Power [W]: 17 W

Light colour [K]: 3000 K or 2700 K upon request Flux [lm]: 2700 K - 2052 lm / 3000 K - 2356 lm**

CRI: >80

Dimming: Push / Phase cut / 0-10 V / 1-10 V / DMX / DALI-2 dimmable



^{**}Output of led inside the lamp. Losses due to diffusor and reflectors are not considered. Values are indicative, ambient temperature, height and position of the lamp may vary the values.

Tape

Pair A

Tape

Pair B

HENGE

TECHNICAL DATA:

Net Weight: 6.3 kg Light source: Strip led 24 V

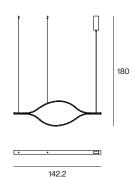
Input Voltage [V]: 220-240 V or 110-120 V upon request

Max Power [W]: 21 W

 $\begin{tabular}{ll} \begin{tabular}{ll} Light colour [K]: & 3000 K or 2700 K upon request \\ Flux [Im]: & 2700 K - 2592 Im / 3000 K - 2976 Im** \\ \end{tabular}$

CRI: >8

Dimming: Push / Phase cut / 0-10 V / 1-10 V / DMX / DALI-2 dimmable



TECHNICAL DATA:

Net Weight: 8.3 kg Light source: Strip led 24 V

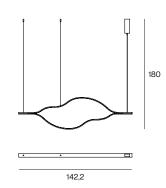
Input Voltage [V]: 220-240 V or 110-120 V upon request

Max Power [W]: 28 W

Light colour [K]: 3000 K or 2700 K upon request Flux [Im]: 2700 K - 3456 Im / 3000 K - 3968 Im**

CRI: >80

Dimming: Push / Phase cut / 0-10 V / 1-10 V / DMX / DALI-2 dimmable



TECHNICAL DATA:

Net Weight: 8.5 kg Light source: Strip led 24 V

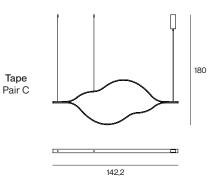
Input Voltage [V]: 220-240 V or 110-120 V upon request

Max Power [W]: 34 W

Light colour [K]: 3000 K or 2700 K upon request Flux [Im]: 2700 K - 4104 lm / 3000 K - 4712 lm**

CRI: >80

Dimming: Push / Phase cut / 0-10 V / 1-10 V / DMX / DALI-2 dimmable



^{**}Output of led inside the lamp. Losses due to diffusor and reflectors are not considered. Values are indicative, ambient temperature, height and position of the lamp may vary the values.



CARE AND MAINTENANCE OF LEATHER

For this upholstery, Henge uses fine leathers that have undergone processes that do not alter the original appearance and unique character of the leather. Marks, veins and differences in the grain, thickness and colour are a guarantee of the authenticity and natural quality of the hide. For everyday cleaning, simply wipe the surface with a clean, dry, non-abrasive, preferably white cloth. Dry dirt can be easily removed with the use of a soft bristle brush. You can also use a medium power vacuum cleaner with a suitable attachment, and avoid rubbing the surface with it. Any stains caused from water soluble substances (soft drinks, coffee, tea, milk, chocolate, oil, grease, make-up) should be removed quickly by gently dabbing the surface with a dry cloth or paper towel. Next you will need to lightly rub the stain from the outside towards the center using a clean cloth soaked in a neutral pH, colourless detergent diluted in water. Try not to soak the leather, which must be dried quickly with a clean cloth. Do not use a hairdryer and avoid exposing to direct sunlight. Greasy substances (oil, ketchup, mayonnaise, chocolate) can instead be carefully removed with a paper towel without pressing on the surface, so as to prevent the stain from being absorbed by the leather. Gently rub the stain from the outside towards the center using a clean cloth soaked in a neutral pH, colourless detergent, well diluted in water. Without soaking the leather, dry immediately with a clean, dry cloth.

CAUTION

Do not place leather furniture or sofas near any source of heat such as fireplaces, stoves or radiators. The minimum distance must be 50cm. The upholstery will maintain its original colour by avoiding placing the sofa in direct sunlight or near artificial light sources, especially halogen lights. In fact both artificial light and sunlight can permanently damage leather upholstery, as can unsuitable detergents. Natural leather upholstery makes each sofa a unique piece because every hide is one of a kind. Specific Nabuk cleaner and care kit, including specific products and accessories is available upon request.

CARE AND MAINTENANCE OF MARBLE

Marble is crystalline limestone rock composed primarily of calcium carbonate. As a natural material, colour variations, whether overall or in the veins and marks even within the same slab, are considered characteristic. The product may change by itself, acquiring an appearance that makes it all the more prized and unique the more it shows signs of age. Over time, such surfaces may deteriorate and/or mark (marks bring more noticeable with a pale colour). It is therefore advisable to avoid leaving cleaning products or household liquids (oil, red wine, vinegar, etc.) on the surface. In particular, products that contain citric acid (present for example in fruit, citrus fruit and tomatoes) act on contact with the treated surface, removing its original sheen. Always clean stains on surfaces while they are still fresh. To reduce risk, we treat the marble according to the most advanced waterproofing technology. Yet even the best waterproofing treatment, such as the one we apply, becomes less effective normally after two or three months, depending on your use of the surface. Therefore it is very important to renew the treatment regularly using the recommended product supplied. To apply this, carefully follow the instructions printed on the package, bearing in mind however, that the treatment does not make the surface immune to the effects of acidic substances (such as lemon juice). For routine maintenance use a microfiber cloth with a neutral pH detergent (water alone is enough for flamed finishes). Do not use products containing acids or limescale removing substances. Specific cleaner and care kit for our stones, including specific products and accessories is available upon request.

CARE AND MAINTENANCE OF WOOD

The woods used for our products are of the highest quality and manufactured with the greatest craftsmanship. As wood is a natural material, when placed in a very dry environment it loses humidity and consequently shrinks. In contrast, in a very humid environment wood acquires humidity, increasing in size. These subtle reactions are not flaws but natural movements of a 'living' product, which expands and contracts as the seasons change. Furthermore, the final moisture content of wood also varies according to use, for which particular care is required. For routine maintenance of wood, use a soft, damp, fluffy cloth, or a microfiber cloth. Stubborn stains cleaning wood and does not scratch. To thoroughly clean even the finest grain, follow the direction of the grain using a neutral pH detergent. Next, rinse with a well wrung out cloth and thoroughly dry all surfaces. It is advisable to use neutral pH products and to always test any product on a small hidden part of the object before using it on the outside. To apply the rejuvenating oil provided, carefully follow the instructions printed on the packaging. Bear in mind, however, that the treatment does not make the surface immune to the effects of acidic substances (such as lemon juice). Specific cleaner and care kit for wooden surfaces, including specific products and accessories is available upon request.

CARE AND MAINTENANCE OF STEEL MESH TWEED PATTERN

Avoid leaving household liquids (oil, red wine, vinegar, etc.) on the surface. In particular, products that contain citric acid (present for example in fruit, citrus fruit and tomatoes) act on contact with the treated surface, removing its original sheen. Always clean stains on surfaces while they are still fresh. For routine maintenance use a microfiber cloth with a neutral pH detergent for glass (alcohol free). Do not use products containing acids or limescale removing substances.

CARE AND MAINTENANCE OF BRASS AND IRON

Avoid leaving household liquids (oil, red wine, vinegar, etc.) on the surface. In particular, products that contain citric acid (present for example in fruit, citrus fruit and tomatoes) act on contact with the treated surface, removing its original sheen. Always clean stains while they are still fresh. For routine maintenance use a microfiber cloth and water. Do not use products containing acids, limescale removing substances or alcohol.